
## **REVIEWED** By Tamara Salazar at 12:01 pm, Sep 15, 2023

#### Worklist: 6495

LAB CASE	<u>ITEM</u>	ITEM TYPE	DESCRIPTION
P2023-2645	1	ВСК	Alcohol Analysis
P2023-2699	1	BCK	Alcohol Analysis
P2023-2707	1	BCK	Alcohol Analysis
P2023-2708	1	BCK	Alcohol Analysis
P2023-2709	1	BCK	Alcohol Analysis
P2023-2710	1	ВСК	Alcohol Analysis
P2023-2712	1	ВСК	Alcohol Analysis
P2023-2740	1	ВСК	Alcohol Analysis
P2023-2766	1	BCK	Alcohol Analysis
P2023-2779	1	ВСК	Alcohol Analysis
P2023-2781	1	ВСК	Alcohol Analysis
P2023-2783	1	BCK	Alcohol Analysis
P2023-2785	1	ВСК	Alcohol Analysis
P2023-2793	1	ВСК	Alcohol Analysis
P2023-2799	1	ВСК	BATS Proficiency Test
P2023-2799	2	ВСК	BATS Proficiency Test
P2023-2799	3	ВСК	BATS Proficiency Test
P2023-2799	4	ВСК	BATS Proficiency Test
P2023-2800	1	ВСК	Alcohol Analysis
P2023-2820	1	ВСК	Alcohol Analysis
P2023-2821	1	BCK	Alcohol Analysis




9/14/2023

1

#### Worklist: 6495

LAB CASE	<u>ITEM</u>	ITEM TYPE	DESCRIPTION
P2023-2823	1	ВСК	Alcohol Analysis
P2023-2825	1	BCK	Alcohol Analysis
P2023-2826	1	ВСК	Alcohol Analysis
P2023-2827	1	ВСК	Alcohol Analysis
P2023-2841	1	ВСК	Alcohol Analysis
P2023-2842	1	ВСК	Alcohol Analysis



**Calibrator level** Control level Level 2 Level 1 Multi-Component mixture: 300 200 500 400 100 50 **Ethanol Calibration Reference Material Volatiles Quality Assurance Controls** Device: Hamilton MICROLAB Liquid Processor/Dilutor Serial Number: Quantitative Analysis for Ethanol & Qualitative Analysis for Other Volatiles Curve Fit: Expiration Mar-26 Oct-26 Target Value 0.500 0.400 0.300 0.2000.1000.050 Exp: 2110181 Analytical Method(s): 1.0 2209047 Lot # 2024 October Acceptable Range 0.270 - 0.330 0.180 - 0.220 0.090 - 0.110 0.045 - 0.055 0.450 - 0.550 0.360 - 0.440 Column 1 **Target Value** 0.2030 0.0877 Calibration Date: (if different) : Lot # Run Date(s): Worklist #: 0.99995 FN06041902 Column 1 Acceptable Range 0.1987 0.1005 0.2987 0.0509 0.5010 0.1827-0.2233 0.0789-0.0964 Column 2 Precision Column2 0.2983 0.10030.1982 0.0515 0.5014 OK ML600GB9897 09/14/2023 0.00020.0005 0.0006 0.0004 0.0004 **Overall Results** 0.0878 6495 0.2114 g/100cc 0.2046 0.0821 g/100cc 0 0.999992 g/100cc 0.1004g/100cc #DIV/0! 0.0512 0.1984 g/100cc g/100cc 0.2985 Mean 0.5012

BLALC Volatiles QA\_QC Data Spreadsheet-v5.xls

**Control level Aqueous** Controls Target Value Acceptable Range **Overall Results** 

08 0.080 0.076 - 0.084 0.081g/100cc

Issuing Authority: Quality Manager Issue Date: 07/05/2022

Page: 1 of 2

**Revision: 5** 

BLALC Volatiles QA\_QC Data Spreadsheet-v5.xls

	Internal S	
	Internal Standard Monitoring V	
a	nitoring Wo	
	Worksheet	

	Worklist #:	
	6495	
	Run Date(s):	
and the second second	09/14/2023	

2/16/2024

QC2	QC2	QC2	QC2	QC2	QC2	QC1	QC1	QC1	QC1	QC1	QC1	0.080	0.080	Sample Name		Internal Standard Solution:
		142682	141879	131051	129965			134309	134143	130644	131843	129910	129441	Column 1 Value	·	ition: Prep Date:
		146444	145632	134992	133755			138199	138116	134060	135471	133487	132626	Column 2 Value		: 8/16/2023 Exp Date:

BLALC Volatiles QA\_QC Data Spreadsheet-v5.xls

Column 2 Column 1

137278.2

**Average** 133586.7

106869.4 109822.6

160304.0 164733.8

(+)20%

(-)20%

Issuing Authority: Quality Manager Issue Date: 07/05/2022 SPC **Revision: 5** 

Page: 2 of 2

**Calibration Table** Laboratory: Pocatello Instrument Name : G1KG333-Instrument1 <<Data File>> :Default Project - ALCOHOL\_09142023\_rc.gcm :Default Project - BATCH\_09142023\_RC.gcb :9/14/2023 12:31:55 PM :9/14/2023 12:28:26 PM :9/15/2023 7:48:47 AM Method File Batch File Date Acquired Date Created Date Modified Not Ready Name : METHANOL Detector Name: FID1 Function : f(x)=0\*x+0 R^2 value= 0 FitType: Linear ZeroThrough: Not Through Conc. # Area Std. Conc. Data File Name in a month of the second of Not Ready Name : ACETALDEHYDE 1.1 Detector Name: FID1 Function : f(x)=0\*x+0 R<sup>2</sup> value= 0

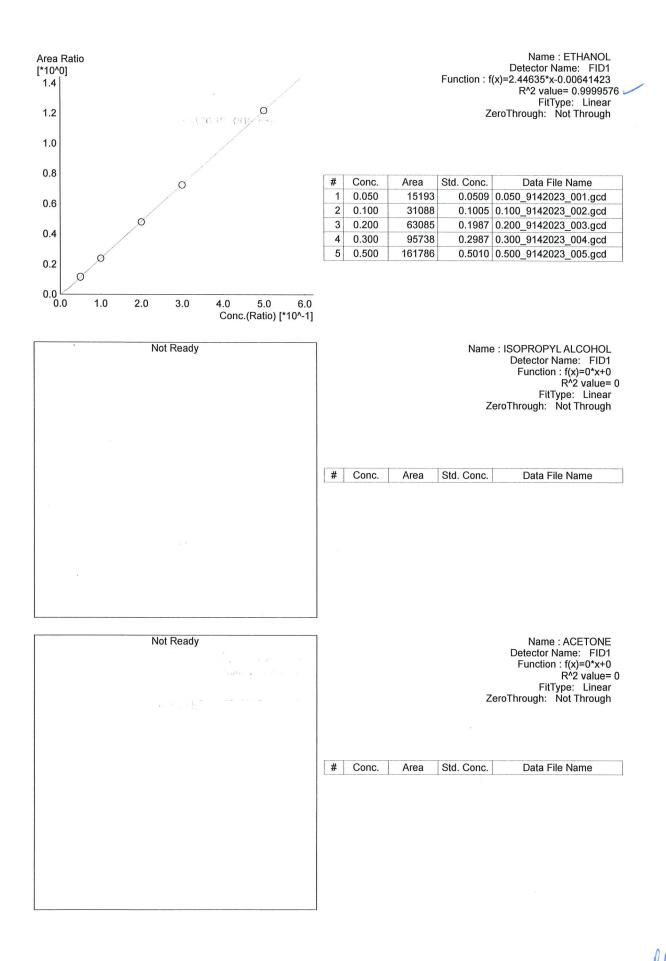
# Conc.

Area

Std. Conc.


FitType: Linear ZeroThrough: Not Through

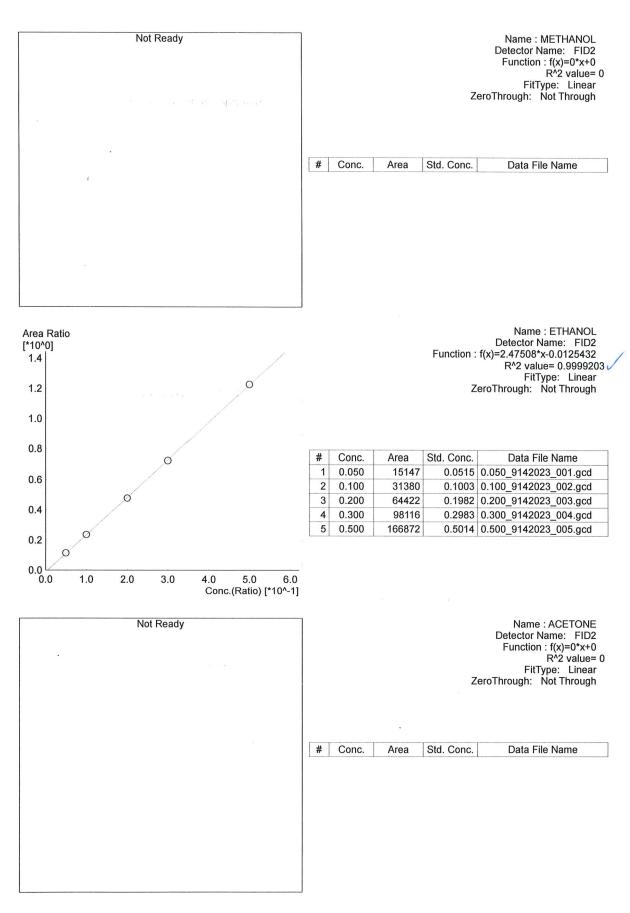
Data File Name




Default Project - 1-51/1-1097 - 0.500\_9142023\_005.gcd

9/15/2023 7:48:47 AM Page 2 / 5

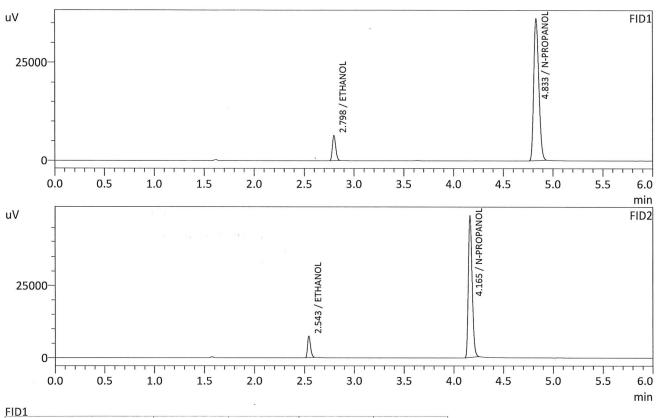






RC

Sample Name Vial #	: 0.050 : 1
Data Filename	: 0.050_9142023_001.gcd
Method Filename	: ALCOHOL_09142023_rc.gcm
Batch Filename	: BATCH_09142023_RC.gcb
Date Acquired	: 9/14/2023 11:53:48 AM
Date Processed	: 9/15/2023 7:48:30 AM
Default Project - G1KG33	33-Instrument1 - ALCOHOL_09142023_rc.gcm

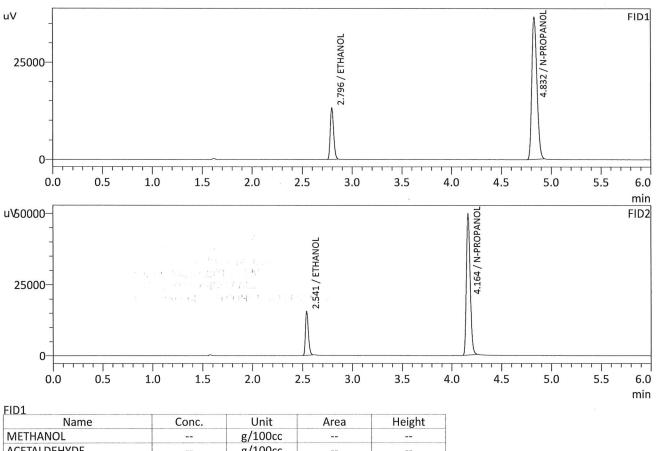


Name	Conc.	Unit	Area	Height
METHANOL		g/100cc		
ACETALDEHYDE		g/100cc		
ETHANOL	0.0509	g/100cc	15193	6409
ISOPROPYL ALCOHOL		g/100cc		
ACETONE		g/100cc		
N-PROPANOL	0.0000	g/100cc	128509	36178
DFE		g/100cc		
TFE		g/100cc		

Name	Conc.	Unit	Area	Height
ACETALDEHYDE		g/100cc		
METHANOL		g/100cc		
ETHANOL	0.0515	g/100cc	15147	7369
ACETONE		g/100cc		
ISOPROPYL ALCOHOL		g/100cc		
N-PROPANOL	0.0000	g/100cc	131626	49058
DFE		g/100cc		
TFE		g/100cc		

 $C \in \mathcal{V}_{1}$ 


Vial # : Data Filename : Method Filename : Batch Filename : Date Acquired : Date Processed :	0.100 2 0.100_9142023_002.gcd ALCOHOL_09142023_rc.gcm BATCH_09142023_RC.gcb 9/14/2023 12:03:18 PM 9/15/2023 7:48:37 AM -Instrument1 - ALCOHOL_09142023_rc.gcm
Default Project - GIKG333	-Instrument1 - ALCOHOL_09142023_rc.gcm



METHANOL		g/100cc		
ACETALDEHYDE		g/100cc		
ETHANOL	0.1005	g/100cc	31088	13052
ISOPROPYL ALCOHOL		g/100cc		
ACETONE		g/100cc		
N-PROPANOL	0.0000	g/100cc	129834	36799
DFE		g/100cc		
TFE		g/100cc		

Name	Conc.	Unit	Area	Height
ACETALDEHYDE		g/100cc		
METHANOL		g/100cc		
ETHANOL	0.1003	g/100cc	31380	15494
ACETONE		g/100cc		
ISOPROPYL ALCOHOL		g/100cc		
N-PROPANOL	0.0000	g/100cc	133071	49589
DFE		g/100cc		
TFE		g/100cc		

Sample Name Vial # Data Filename Method Filename Batch Filename	: 0.200 : 3 : 0.200_9142023_003.gcd : ALCOHOL_09142023_rc.gcm : BATCH_09142023_RC.gcb
Date Acquired	: 9/14/2023 12:12:39 PM
Date Processed	: 9/15/2023 7:48:40 AM 33-Instrument1 - ALCOHOL_09142023_rc.gcm
Deludit Hojeet OIKOJ	Johnstrumenti ALCOHOL_00142020_10.gcm



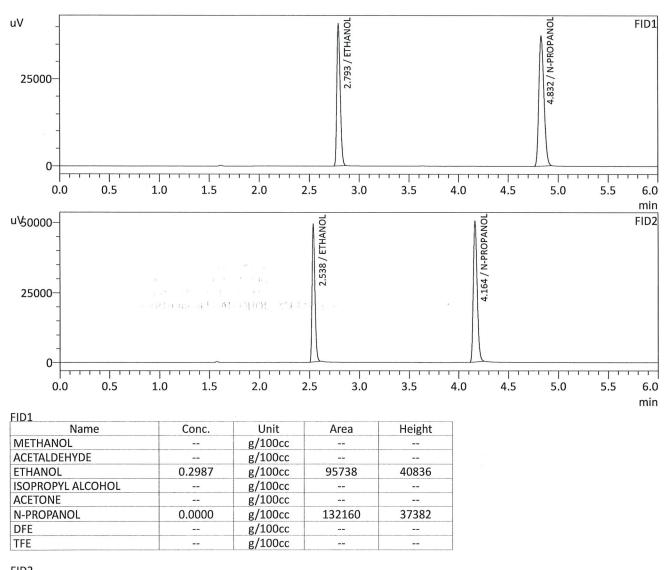
---

TFE 

FID2				
Name	Conc.	Unit	Area	Height
ACETALDEHYDE		g/100cc		
METHANOL		g/100cc		
ETHANOL	0.1982	g/100cc	64422	31613
ACETONE		g/100cc		
ISOPROPYL ALCOHOL		g/100cc		
N-PROPANOL	0.0000	g/100cc	134712	50159
DFE		g/100cc		
TFE		g/100cc		

g/100cc

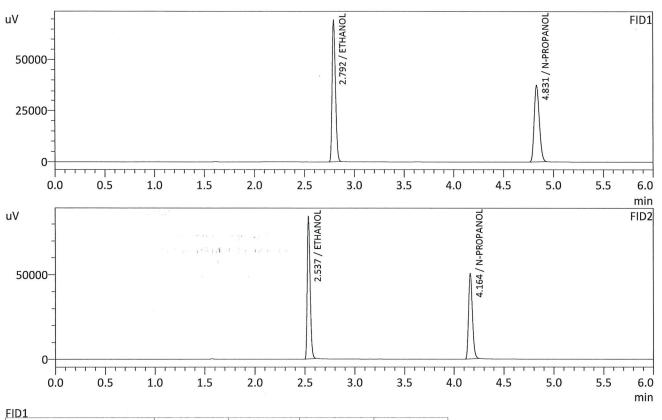
Sample Name Vial #	: 0.300 : 4
Data Filename	: 0.300_9142023_004.gcd
Method Filename	: ALCOHOL_09142023_rc.gcm
Batch Filename	: BATCH_09142023_RC.gcb
Date Acquired	: 9/14/2023 12:22:23 PM
Date Processed	: 9/15/2023 7:48:43 AM
Default Project - G1KG33	33-Instrument1 - ALCOHOL_09142023_rc.gcm



Name	Conc.	Unit	Area	Height
ACETALDEHYDE		g/100cc		
METHANOL		g/100cc		
ETHANOL	0.2983	g/100cc	98116	48890
ACETONE		g/100cc		
ISOPROPYL ALCOHOL		g/100cc	·	
N-PROPANOL	0.0000	g/100cc	135152	50253
DFE		g/100cc		
TFE		g/100cc		

1.5 2.0

Sample Name Vial #	: 0.500 : 5
Data Filename	: 0.500_9142023_005.gcd
Method Filename	: ALCOHOL_09142023_rc.gcm
Batch Filename	: BATCH_09142023_RC.gcb
Date Acquired	: 9/14/2023 12:31:55 PM
Date Processed	: 9/15/2023 7:48:47 AM
Default Project - G1KG3	33-Instrument1 - ALCOHOL_09142023_rc.gcm



Name	Conc.	Unit	Area	Height
METHANOL		g/100cc		
ACETALDEHYDE		g/100cc		
ETHANOL	0.5010	g/100cc	161786	69174
ISOPROPYL ALCOHOL		g/100cc		
ACETONE		g/100cc		
N-PROPANOL	0.0000	g/100cc	132681	37539
DFE		g/100cc		
TFE		g/100cc		

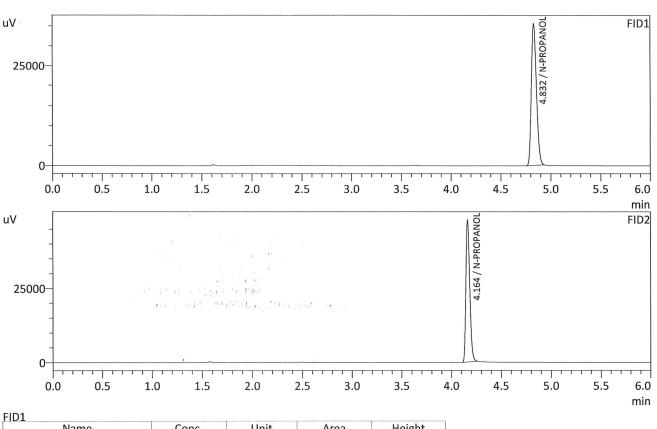
Name	Conc.	Unit	Area	Height
ACETALDEHYDE		g/100cc		
METHANOL		g/100cc		
ETHANOL	0.5014	g/100cc	166872	83988
ACETONE		g/100cc	1.73	
ISOPROPYL ALCOHOL		g/100cc		
N-PROPANOL	0.0000	g/100cc	135828	50420
DFE		g/100cc		
TFE		g/100cc		



Geo 1900ce

Sample Name Vial #	: INT STD BLK 1 : 6
Data Filename	: INT STD BLK 1_9142023_006.gcd
Method Filename	: ALCOHOL_09142023_rc.gcm
Batch Filename	: BATCH_09142023_RC.gcb
Date Acquired	: 9/14/2023 12:41:14 PM
Date Processed	: 9/14/2023 12:47:15 PM
Default Project - G1KG33	33-Instrument1 - ALCOHOL_09142023_rc.gcm

1



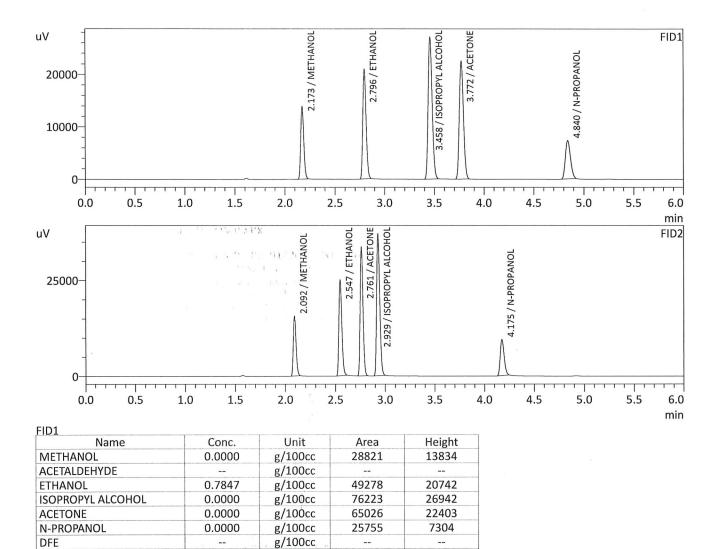
Name	Conc.	Unit	Area	Height
METHANOL		g/100cc		
ACETALDEHYDE		g/100cc		
ETHANOL		g/100cc		
ISOPROPYL ALCOHOL		g/100cc		
ACETONE		g/100cc		
N-PROPANOL	0.0000	g/100cc	125267	35539
DFE		g/100cc		
TFE	,	g/100cc		

	175) - HEDO (10)	
E	ID2	
- E		

.

-ID2 Name	Conc.	Unit	Area	Height
ACETALDEHYDE		g/100cc		
METHANOL		g/100cc		
ETHANOL		g/100cc		
ACETONE		g/100cc		
ISOPROPYL ALCOHOL		g/100cc		
N-PROPANOL	0.0000	g/100cc	128556	47817
DFE		g/100cc		
TFE		g/100cc		

Sample Name	: MULTI-COMP MIX
Vial #	: 7
Data Filename	: MULTI-COMP MIX_9142023_007.gcd
Method Filename	: ALCOHOL_09142023_rc.gcm
Batch Filename	: BATCH_09142023_RC.gcb
Date Acquired	: 9/14/2023 12:50:58 PM
Date Processed	: 9/14/2023 12:57:00 PM
Default Project - G1KG33	33-Instrument1 - ALCOHOL 09142023 rc.gcm



---

---

<b>F</b> 1	2
FI	117

TFE

Name	Conc.	Unit	Area	Height
ACETALDEHYDE		g/100cc		
METHANOL	0.0000	g/100cc	30027	15519
ETHANOL	0.8039	g/100cc	50663	24957
ACETONE	0.0000	g/100cc	67942	33510
ISOPROPYL ALCOHOL	0.0000	g/100cc	78728	36922
N-PROPANOL	0.0000	g/100cc	25623	9471
DFE		g/100cc		
TFE		g/100cc		

--

1. 19.36

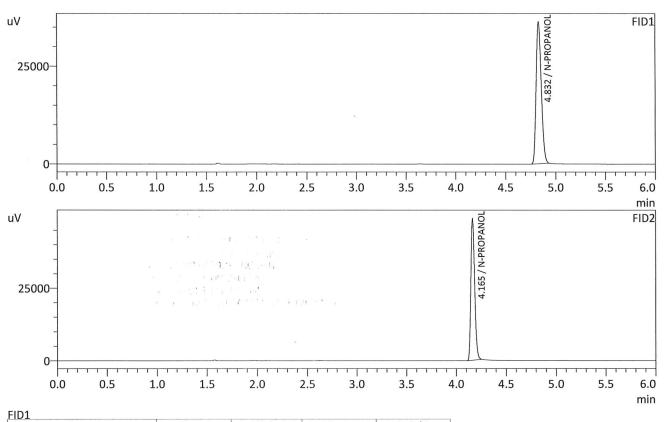
g/100cc

11.4

2144 1

Sample Name	: INT STD BLK 2
Vial #	: 8
Data Filename	: INT STD BLK 2_9142023_008.gcd
Method Filename	: ALCOHOL_09142023_rc.gcm
Batch Filename	: BATCH_09142023_RC.gcb
Date Acquired	: 9/14/2023 1:00:30 PM
Date Processed	: 9/14/2023 1:06:30 PM
Default Project - G1KG33	33-Instrument1 - ALCOHOL_09142023_rc.gcm

,



Name	Conc.	Unit	Area	Height
METHANOL		g/100cc		
ACETALDEHYDE		g/100cc		
ETHANOL		g/100cc		
ISOPROPYL ALCOHOL		g/100cc		
ACETONE		g/100cc		
N-PROPANOL	0.0000	g/100cc	127919	36257
DFE		g/100cc		
TFE		g/100cc		

Name	Conc.	Unit	Area	Height
ACETALDEHYDE		g/100cc		
METHANOL		g/100cc		
ETHANOL		g/100cc		
ACETONE		g/100cc		
ISOPROPYL ALCOHOL		g/100cc		
N-PROPANOL	0.0000	g/100cc	131193	48861
DFE		g/100cc		
TFE		g/100cc		

R

#### VOLATILES DETERMINATION CASEFILE WORKSHEET

## VOLATILES DETERMINATION CASEFILE WORKSHEET

umn 1	Column 2	Column	Mean		
			Wican	Sample A-B	0
ID A	FID B	Precision	Value	Difference	Over-all Mean
0821	0.0820	0.0001	0.0820	0.0002	0.0921
0823	0.0821	0.0002	0.0822	0.0002	0.0821
	0821 0823				0.0002

Refer to Blood Alcohol Method #1

Instrument Information

Instrument information is stored centrally.

Refer To Instrument Method: ALCOHOL\_09142023\_rc.gcm

a los y des restances

(0, 1, 2) = -g/(0, 0, 2)

1110

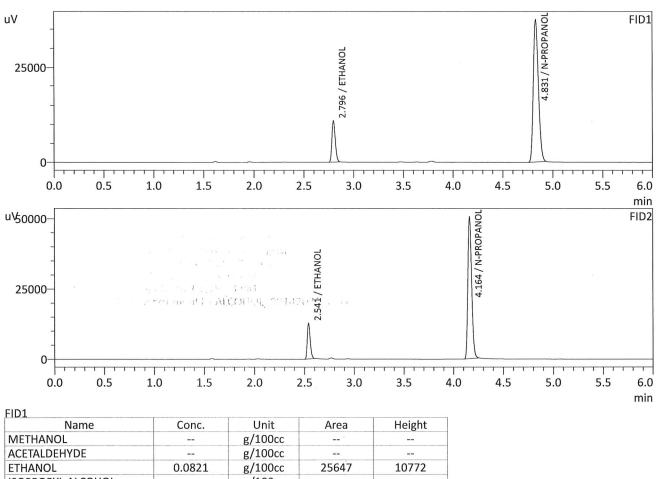
Reporting of Results		Uncertaint	y of Measurer	nents (UM%):	5.00%
Overall Mean (g/100cc)		Low	High	5 %	6 of Mean
0.082		0.077	0.087	0.005	
<ul> <li>A second s</li></ul>	Reported Results				
Conno 1	Charles 2	0.082			

Calibration and control data are stored centrally.

- a	
. the asy control blataoet bit	
t and the	
\$1 × 4	
$L^{\infty,0}(\mathcal{A}^{1}) \setminus (\mathfrak{B}^{\infty,0}(\mathbb{Q}^{n+1}(\mathbb{Q}),\mathfrak{a}^{n+1}(\mathbb{Q})))$	
0.962	
a series of March 1992.	

 $(v_{i}, v_{i}) = (v_{i}, v_{i}, v_{i}) \in C(C^{(i)}, (v_{i}, v_{i}))$ 

Sample Name Vial #	: QC1-1 : 9
Data Filename	: QC1-1_9142023_009.gcd
Method Filename	: ALCOHOL_09142023_rc.gcm
Batch Filename	: BATCH_09142023_RC.gcb
Date Acquired	: 9/14/2023 1:09:47 PM
Date Processed	: 9/14/2023 1:15:49 PM
Default Project - G1KG33	33-Instrument1 - ALCOHOL_09142023_rc.gcm



ETHANOL	0.0821	g/100cc	25647	10772
ISOPROPYL ALCOHOL		g/100cc		
ACETONE		g/100cc		
N-PROPANOL	0.0000	g/100cc	131843	37227
DFE		g/100cc		
TFE		g/100cc		

Name	Conc.	Unit	Area	Height
ACETALDEHYDE		g/100cc		
METHANOL		g/100cc		
ETHANOL	0.0820	g/100cc	25799	12702
ACETONE		g/100cc		
ISOPROPYL ALCOHOL		g/100cc		
N-PROPANOL	0.0000	g/100cc	135471	50222
DFE		g/100cc		
TFE		g/100cc		

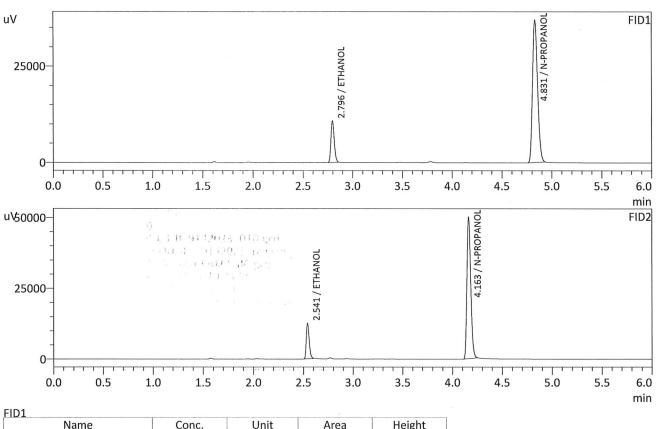
 $\int G$ 

2.11

b r

A

Sample Name Vial #	: QC1-1-B : 10
Data Filename	: QC1-1-B 9142023 010.gcd
Method Filename	: ALCOHOL 09142023 rc.gcm
Batch Filename	: BATCH_09142023_RC.gcb
Date Acquired	: 9/14/2023 1:19:31 PM
Date Processed	: 9/14/2023 1:25:33 PM
Default Project - G1KG33	33-Instrument1 - ALCOHOL_09142023_rc.gcm



.

Name	Conc.	Unit	Area	Height
METHANOL		g/100cc		
ACETALDEHYDE		g/100cc		
ETHANOL	0.0823	g/100cc	25475	10687
ISOPROPYL ALCOHOL		g/100cc		
ACETONE	0.0000	g/100cc g/100cc	 130644 	 36796 
N-PROPANOL				
DFE		g/100cc		
TFE	- 15	g/100cc	ig	

Name	Conc.	Unit	Area	Height
ACETALDEHYDE		g/100cc		
METHANOL		g/100cc		
ETHANOL	0.0821	g/100cc	25588	12628
ACETONE		g/100cc		
ISOPROPYL ALCOHOL		g/100cc		
N-PROPANOL	0.0000	g/100cc	134060	49755
DFE		g/100cc		
TFE		g/100cc		

·/1/10

#### VOLATILES DETERMINATION CASEFILE WORKSHEET

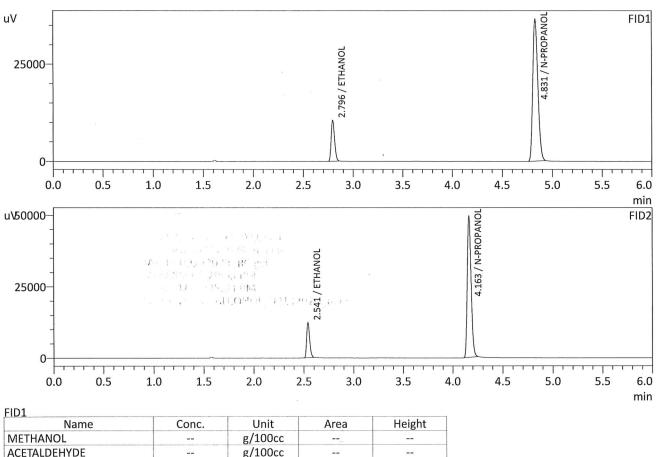
## VOLATILES DETERMINATION CASEFILE WORKSHEET

Laboratory No:	0.08 QA		alysis Date(s): 9/14/2023 1:29:03 PM(-06:00)			
	Column 1	Column 2	Column	Mean	Sample A-B	
	FID A	FID B	Precision	Value	Difference	Over-all Mean
Sample Results	0.0809	0.0813	0.0004	0.0811	0.0004	0.0044
(g/100cc)	0.0812	0.0813	0.0001	0.0812	0.0001	0.0811
Analysis Method						
Refer to Blood Alcol	hol Method #1	l				
					in the second	
Instrument Informati	on			Instrumen	t information is	s stored centrally.
		ALCOHOL_0	9142023_rc.go		t information is	s stored centrally.
Refer To Instrument	Method:			cm	t information is nents (UM%):	
Instrument Informati Refer To Instrument Reporting of Results Overall	Method:	Ĩ <u></u> ↓ <u></u> ,,,,,,,,,,		cm	nents (UM%):	
Refer To Instrument Reporting of Results	Method:	Ĩ <u></u> ↓ <u></u> ,,,,,,,,,,	Uncertaint	cm y of Measurer	nents (UM%):	5.00%
Refer To Instrument	Method:	∃	Uncertaint	cm y of Measurer High 0.086	nents (UM%):	5.00% 6 of Mean

Calibration and control data are stored centrally.

An all of the information of a state of the stat

: 0.08 QA : 11
: 0.08 QA 9142023 011.gcd
: ALCOHOL 09142023 rc.gcm
: BATCH 09142023 RC.gcb
: 9/14/2023 1:29:03 PM
: 9/14/2023 1:35:04 PM
3-Instrument1 - ALCOHOL_09142023_rc.gcm

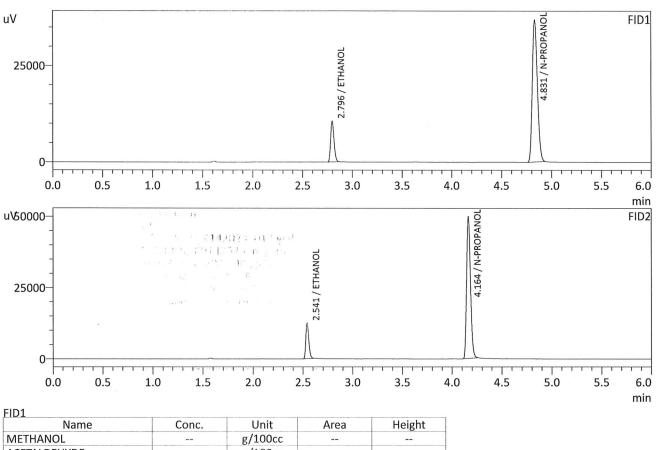


Nume	conc.	Onic	/ li Cu	ricibiic
METHANOL		g/100cc		
ACETALDEHYDE		g/100cc		
ETHANOL	0.0809	g/100cc	24793	10402
ISOPROPYL ALCOHOL		g/100cc		
ACETONE		g/100cc		
N-PROPANOL	0.0000	g/100cc	129441	36448
DFE		g/100cc		
TFE		g/100cc		

Name	Conc.	Unit	Area	Height
ACETALDEHYDE		g/100cc		
METHANOL		g/100cc		
ETHANOL	0.0813	g/100cc	25027	12318
ACETONE		g/100cc		
ISOPROPYL ALCOHOL		g/100cc		
N-PROPANOL	0.0000	g/100cc	132626	49095
DFE		g/100cc		
TFE		g/100cc		

20

Sample Name Vial #	: 0.08 QA - В : 12
Data Filename	: 0.08 QA - B_9142023_012.gcd
Method Filename	: ALCOHOL_09142023_rc.gcm
Batch Filename	: BATCH_09142023_RC.gcb
Date Acquired	: 9/14/2023 1:38:20 PM
Date Processed	: 9/14/2023 1:44:24 PM
Default Project - G1KG3	33-Instrument1 - ALCOHOL_09142023_rc.gcm



	001101	e i iiie		
METHANOL		g/100cc		
ACETALDEHYDE		g/100cc		
ETHANOL	0.0812	g/100cc	24975	10462
ISOPROPYL ALCOHOL		g/100cc		
ACETONE		g/100cc		
N-PROPANOL	0.0000	g/100cc	129910	36713
DFE		g/100cc		
TFE	· · · · · · ·	g/100cc	τ	

Name	Conc.	Unit	Area	Height
ACETALDEHYDE		g/100cc		
METHANOL		g/100cc		
ETHANOL	0.0813	g/100cc	25211	12420
ACETONE		g/100cc		
ISOPROPYL ALCOHOL		g/100cc		
N-PROPANOL	0.0000	g/100cc	133487	49586
DFE		g/100cc	·	
TFE		g/100cc	A	

g/100.0
 g/100.0

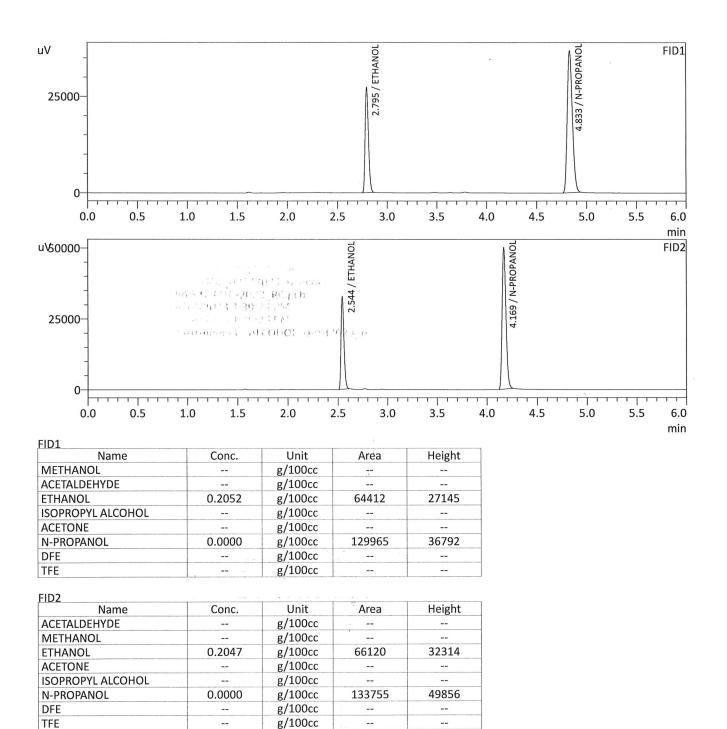
17: 6

#### VOLATILES DETERMINATION CASEFILE WORKSHEET

## VOLATILES DETERMINATION CASEFILE WORKSHEET

Laboratory No:	QC2-1		Analysis Date(s): 9/14/2023 4:39:24 PM(-06:00)			
	Column 1	Column 2	Column	olumn Mean	Sample A-B	
	FID A	FID B	Precision	Value	Difference	Over-all Mean
Sample Results	0.2052	0.2047	0.0005	0.2049	0.0007	0.0040
(g/100cc)	0.2046	0.2039	0.0007	0.2042	0.0007	0.2046
Analysis Method						
Refer to Blood Alco	hol Method #1	l				
nstrument Informati	on			Instrumen	t information is	s stored centrally.
Refer To Instrument	Method:	ALCOHOL_0	9142023_rc.g	cm		
Reporting of Results	5		Uncertaint	y of Measurer	ments (UM%):	5.00%
Overall	Mean (g/100c	c)	Low	High	5 %	% of Mean
	` <b>0.</b> 204, ) II ([`	on na a	. 0.193	0.215		0.011
(1, 1, 1, 1, 1, 1, 1, 1, 1, 1, 1, 1, 1, 1	1(,2-1	Rep	oorted Res	ults		
	i ta titua a	к sc. ,				
			0.204			
and the second		1			1	

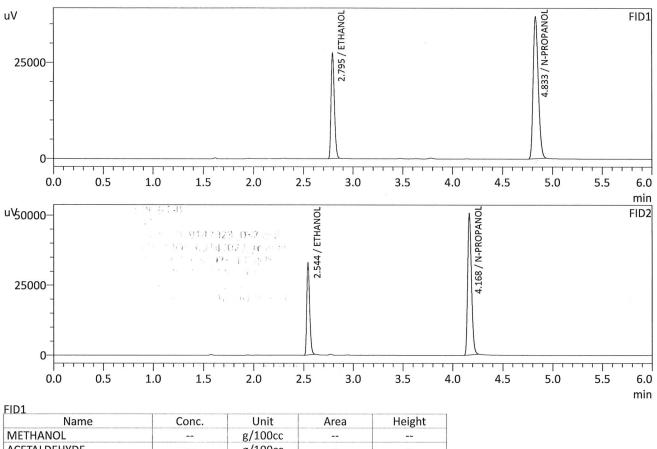
Sample Name Vial #	: QC2-1 : 31
Data Filename	: QC2-1_9142023_031.gcd
Method Filename	: ALCOHOL_09142023_rc.gcm
Batch Filename	: BATCH_09142023_RC.gcb
Date Acquired	: 9/14/2023 4:39:24 PM
Date Processed	: 9/14/2023 4:45:26 PM
Default Project - G1KG33	33-Instrument1 - ALCOHOL_09142023_rc.gcm



1 (1

AC

Sample Name Vial #	: QC2-1-B : 32
Data Filename	: QC2-1-B_9142023_032.gcd
Method Filename	: ALCOHOL_09142023_rc.gcm
Batch Filename	: BATCH_09142023_RC.gcb
Date Acquired	: 9/14/2023 4:48:56 PM
Date Processed	: 9/14/2023 4:54:58 PM
Default Project - G1KG3	33-Instrument1 - ALCOHOL_09142023_rc.gcm



Name	Conc.	Unit	Area	Height
METHANOL		g/100cc		
ACETALDEHYDE		g/100cc		
ETHANOL	0.2046	g/100cc	64775	27292
ISOPROPYL ALCOHOL		g/100cc		
ACETONE		g/100cc		
N-PROPANOL	0.0000	g/100cc	131051	36939
DFE		g/100cc	· · · ·	
TFE	· · · · ·	g/100cc		

Name	Conc.	Unit	Area	Height
ACETALDEHYDE		g/100cc		
METHANOL		g/100cc		
ETHANOL	0.2039	g/100cc	66460	32369
ACETONE		g/100cc		
ISOPROPYL ALCOHOL		g/100cc		
N-PROPANOL	0.0000	g/100cc	134992	50247
DFE		g/100cc		
TFE		g/100cc		

g/160cc o/160cc

#### VOLATILES DETERMINATION CASEFILE WORKSHEET

+ / + Black

 $\frac{\partial}{\partial r} \frac{F_{i}}{r} \frac{\partial}{\partial r} \frac{F_{i}}{r} \frac{F_{i}}{r} \frac{\partial}{\partial r} \frac{F_{i}}{r} \frac{F_{i}}{r} \frac{\partial}{r} \frac{F_{i}}{r} \frac{$ 

### VOLATILES DETERMINATION CASEFILE WORKSHEET

Laboratory No: QC1-2			Analysis Date(s): 9/14/2023 8:08:52 PM(-06:00)				
Column 1		Column 2	Column	Mean	Sample A-B	0	
	FID A	FID B	Precision	Value	Difference	Over-all Mean	
Sample Results	0.0875	0.0877	0.0002	0.0876	0.0005	0.0070	
(g/100cc)	0.0880	0.0882	0.0002	0.0881	0.0005	0.0878	

Refer to Blood Alcohol Method #1

Instrument Information

Instrument information is stored centrally.

Refer To Instrument Method: ALCOHOL\_09142023\_rc.gcm

Reporting of Results			nents (UM%): 5.00%	
Overall Mean (g/100cc)	Low	High	5 % of Mean	
0.087	0.082	0.092	0.005	
Re	ported Res	sults		

0.087

Calibration and control data are stored centrally.

A 1075

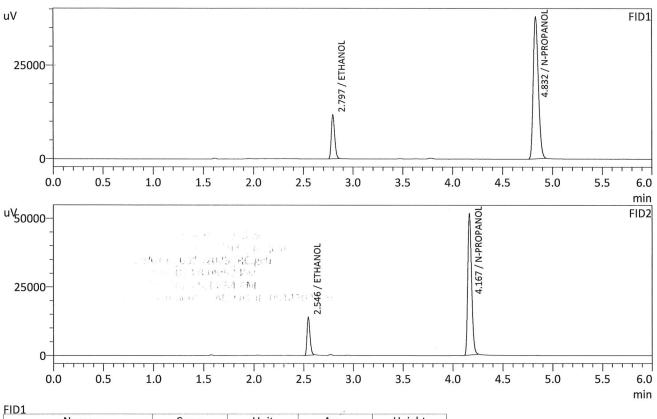
EID A

an and the full of the second

141.2

(101)

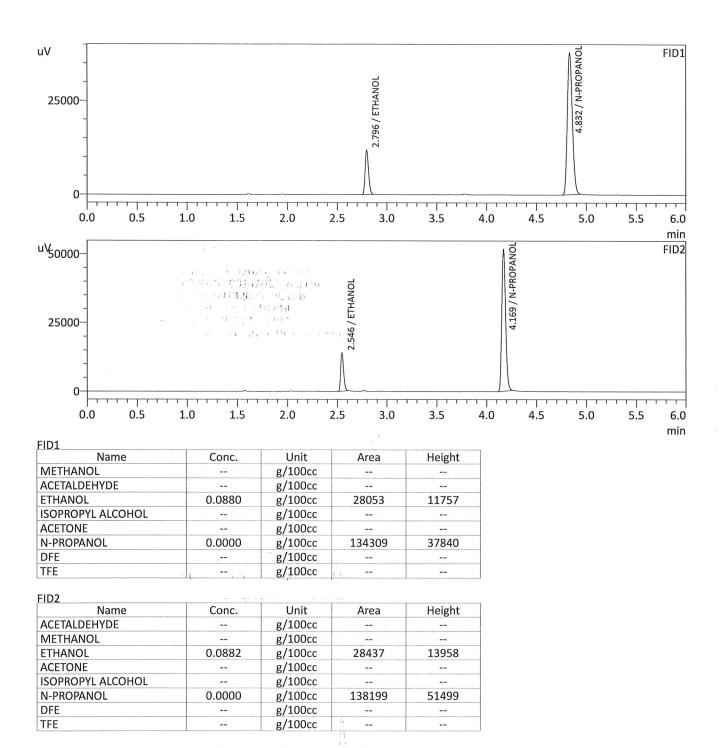
Sample Name Vial #	: QC1-2 : 53
Data Filename	: QC1-2_9142023_053.gcd
Method Filename	: ALCOHOL_09142023_rc.gcm
Batch Filename	: BATCH_09142023_RC.gcb
Date Acquired	: 9/14/2023 8:08:52 PM
Date Processed	: 9/14/2023 8:14:54 PM
Default Project - G1KG33	3-Instrument1 - ALCOHOL_09142023_rc.gcm



Name	Conc.	Unit	Area	Height
METHANOL		g/100cc		
ACETALDEHYDE		g/100cc		
ETHANOL	0.0875	g/100cc	27867	11700
ISOPROPYL ALCOHOL		g/100cc		
ACETONE		g/100cc		
N-PROPANOL	0.0000	g/100cc	134143	37918
DFE		g/100cc		
TFE		g/100cc		

FID2	10 Dec 0	- 18 18 18 1	- ×	
Name	Conc.	Unit	Area	Height
ACETALDEHYDE		g/100cc		
METHANOL		g/100cc		
ETHANOL	0.0877	g/100cc	28256	13877
ACETONE		g/100cc		
ISOPROPYL ALCOHOL		g/100cc		
N-PROPANOL	0.0000	g/100cc	138116	51237
DFE		g/100cc		
TFE		g/100cc		

Sample Name Vial #	: QC1-2-B : 54
Data Filename	: QC1-2-B_9142023_054.gcd
Method Filename	: ALCOHOL_09142023_rc.gcm
Batch Filename	: BATCH_09142023_RC.gcb
Date Acquired	: 9/14/2023 8:18:10 PM
Date Processed	: 9/14/2023 8:24:12 PM
Default Project - G1KG33	33-Instrument1 - ALCOHOL_09142023_rc.gcm



#### VOLATILES DETERMINATION CASEFILE WORKSHEET

## VOLATILES DETERMINATION CASEFILE WORKSHEET

Laboratory No: QC2-2 Analysis Date(s): 9/14/2023 11:00:08 PM(-06:00)						
	Column 1 Column 2		Column	Mean	Sample A-B	0
	FID A	FID B	Precision	Value	Difference	Over-all Mean
Sample Results	0.2102	0.2104	0.0002	0.2103		0.0114
(g/100cc)	0.2123	0.2129	0.0006	0.2126	0.0023	0.2114
Analysis Method						
Refer to Blood Alco	hol Method #1	I				
Instrument Informati	on			Instrumen	t information is	s stored centrally.
		ALCOHOL_0	9142023_rc.g		t information is	s stored centrally.
Refer To Instrument	Method:	ALCOHOL_0	_ 0	cm	t information is nents (UM%):	
Refer To Instrument Reporting of Results	Method:	_	_ 0	cm	nents (UM%):	
	Method: s Mean (g/100cd	_	Uncertaint Low	cm y of Measurer	nents (UM%):	5.00%
Refer To Instrument Reporting of Results Overall	Method: s Mean (g/100cd	c) \$ 156; (1-136);;	Uncertaint Low	cm y of Measurer High 0.222	nents (UM%):	5.00% 6 of Mean

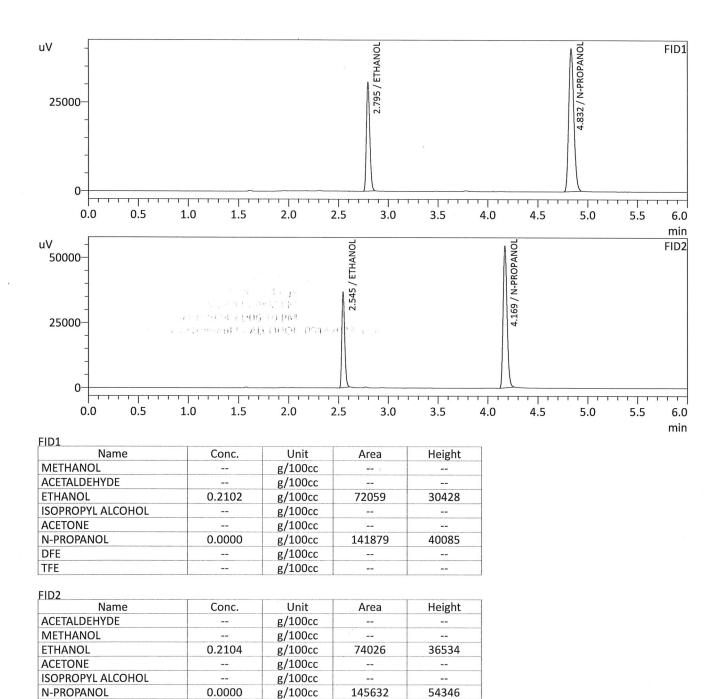
Calibration and control data are stored centrally.

 $\label{eq:states} \mathbf{y} = \mathbf{y} = \mathbf{y} + \mathbf{y} = (\mathbf{y}^{T} \mathbf{y}^{T} \mathbf{y}^{T}$ 

In the state state scale sc

A starting of the starting of the

Sample Name Vial #	: QC2-2 : 71
Data Filename	: QC2-2_9142023_071.gcd
Method Filename	: ALCOHOL_09142023_rc.gcm
Batch Filename	: BATCH_09142023_RC.gcb
Date Acquired	: 9/14/2023 11:00:08 PM
Date Processed	: 9/14/2023 11:06:10 PM
Default Project - G1KG33	33-Instrument1 - ALCOHOL_09142023_rc.gcm



i ftai

g/100cc

g/100cc

---

---

---

---

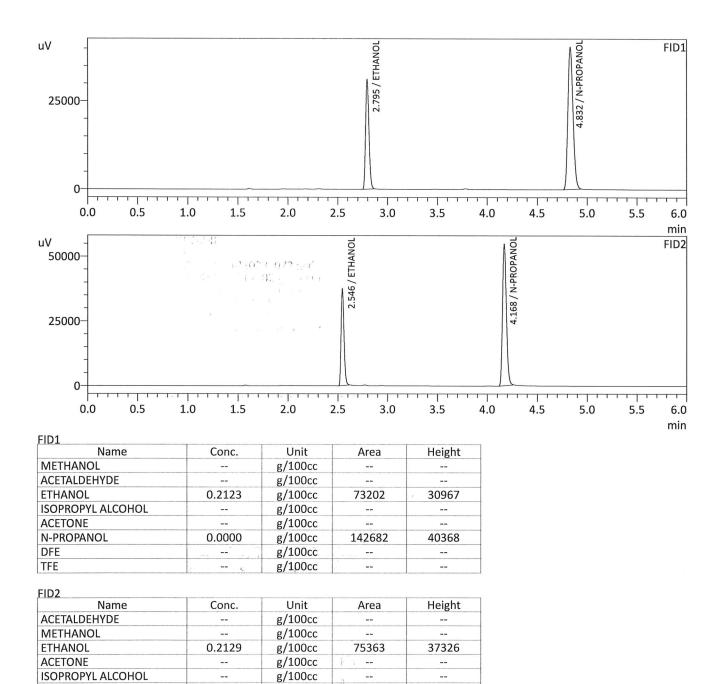
---

---

DFE

TFE

Sample Name Vial #	: QC2-2-B : 72
Data Filename	: QC2-2-B_9142023_072.gcd
Method Filename	: ALCOHOL_09142023_rc.gcm
Batch Filename	: BATCH_09142023_RC.gcb
Date Acquired	: 9/14/2023 11:09:25 PM
Date Processed	: 9/14/2023 11:15:26 PM
Default Project - G1KG3	33-Instrument1 - ALCOHOL_09142023_rc.gcm



146444

---

--

54542

---

---

A

(°. 417,

0.0000

---

--

N-PROPANOL

DFE

TFE

3/400cc 7 '1004c

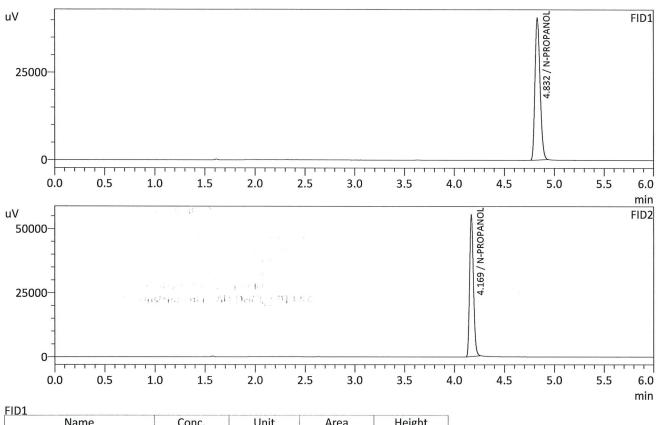
14.23

g/100cc

g/100cc

g/100cc

Sample Name Vial #	: INT STD BLK 3 : 73
Data Filename	: INT STD BLK 3_9142023_073.gcd
Method Filename	: ALCOHOL_09142023_rc.gcm
Batch Filename	: BATCH_09142023_RC.gcb
Date Acquired	: 9/14/2023 11:19:14 PM
Date Processed	: 9/14/2023 11:25:17 PM
Default Project - G1KG3	33-Instrument1 - ALCOHOL_09142023 rc.gcm



Name	Conc.	Unit	Area	Height
METHANOL		g/100cc		
ACETALDEHYDE		g/100cc		
ETHANOL		g/100cc		
ISOPROPYL ALCOHOL		g/100cc		
ACETONE		g/100cc		
N-PROPANOL	0.0000	g/100cc	143097	40643
DFE		g/100cc		
TFE		g/100cc		

Name	Conc.	Unit	Area	Height
ACETALDEHYDE		g/100cc		
METHANOL		g/100cc		
ETHANOL		g/100cc		
ACETONE		g/100cc		
ISOPROPYL ALCOHOL		g/100cc		
N-PROPANOL	0.0000	g/100cc	147452	55301
DFE		g/100cc		
TFE		g/100cc		

5 29

12p(i)

# **Region 5 Pocatello Blood Alcohol Analysis Batch Table**

Shimadzu Nexis GC-2030 Serial Number: C12255850662 Shimadzu HS-20 Serial Number: C12595700014 LabSolutions Version 6.117

Copyright (C) 2008-2022 Shimadzu Corporation. All rights reserved.

Vial#	Sample Name	Sample Type	Method File	Data File	Level#
1		1:Standard:(R)	ALCOHOL_09142023_rc.gcm		1
	0.100	1:Standard:(R)	ALCOHOL_09142023_rc.gcm		2
	0.200	1:Standard:(R)	ALCOHOL_09142023_rc.gcm		3
4	0.300	1:Standard:(R)	ALCOHOL_09142023_rc.gcm		4
	0.500	1:Standard:(R)	ALCOHOL_09142023_rc.gcm		5
	INT STD BLK 1	0:Unknown	ALCOHOL_09142023_rc.gcm		C
7	MULTI-COMP MIX	0:Unknown	ALCOHOL_09142023_rc.gcm	MULTI-COMP MIX_1292021_001.gcd	1
	INT STD BLK 2	0:Unknown	ALCOHOL_09142023_rc.gcm		C
9	QC1-1	0:Unknown	ALCOHOL_09142023_rc.gcm		C
10	QC1-1-B	0:Unknown	ALCOHOL_09142023_rc.gcm		C
11	0.08 QA	0:Unknown	ALCOHOL_09142023_rc.gcm		(
12	0.08 QA - B	0:Unknown	ALCOHOL_09142023_rc.gcm		C
13	P2023-2799-1	0:Unknown	ALCOHOL_09142023_rc.gcm		(
14	P2023-2799-1-B	0:Unknown	ALCOHOL_09142023_rc.gcm		C
15	P2023-2799-2	0:Unknown	ALCOHOL 09142023 rc.gcm		C
16	P2023-2799-2-B	0:Unknown	ALCOHOL_09142023_rc.gcm		C
17	P2023-2799-3	0:Unknown	ALCOHOL_09142023_rc.gcm		C
18	P2023-2799-3-B	0:Unknown	ALCOHOL_09142023_rc.gcm		C
	P2023-2799-4	0:Unknown	ALCOHOL_09142023_rc.gcm		0
	P2023-2799-4-B	0:Unknown	ALCOHOL_09142023 rc.gcm		0
	P2023-2645-1	0:Unknown	ALCOHOL_09142023_rc.gcm		C
	P2023-2645-1-B	0:Unknown	ALCOHOL 09142023 rc.gcm		
	P2023-2699-1	0:Unknown	ALCOHOL 09142023 rc.gcm		0
	P2023-2699-1-B	0:Unknown	ALCOHOL_09142023_rc.gcm		
	P2023-2707-1	0:Unknown	ALCOHOL_09142023_rc.gcm		
	P2023-2707-1-B	0:Unknown	ALCOHOL_09142023_rc.gcm		0
	P2023-2708-1	0:Unknown	ALCOHOL_09142023_rc.gcm		
	P2023-2708-1-B	0:Unknown			
	P2023-2708-1-B		ALCOHOL_09142023_rc.gcm		0
	P2023-2709-1-B	0:Unknown	ALCOHOL_09142023_rc.gcm		C
		0:Unknown	ALCOHOL_09142023_rc.gcm		0
	QC2-1	0:Unknown	ALCOHOL_09142023_rc.gcm		0
	QC2-1-B	0:Unknown	ALCOHOL_09142023_rc.gcm		0
	P2023-2710-1	0:Unknown	ALCOHOL_09142023_rc.gcm		0
	P2023-2710-1-B	0:Unknown	ALCOHOL_09142023_rc.gcm		0
	P2023-2712-1	0:Unknown	ALCOHOL_09142023_rc.gcm		C
	P2023-2712-1-B	0:Unknown	ALCOHOL_09142023_rc.gcm		0
	P2023-2740-1	0:Unknown	ALCOHOL_09142023_rc.gcm		C
	P2023-2740-1-B	0:Unknown	ALCOHOL_09142023_rc.gcm		C
	P2023-2766-1	0:Unknown	ALCOHOL_09142023_rc.gcm		0
	P2023-2766-1-B	0:Unknown	ALCOHOL_09142023_rc.gcm		0
	P2023-2779-1	0:Unknown	ALCOHOL_09142023_rc.gcm		C
	P2023-2779-1-B	0:Unknown	ALCOHOL_09142023_rc.gcm		0
	P2023-2781-1	0:Unknown	ALCOHOL_09142023_rc.gcm		0
	P2023-2781-1-B	0:Unknown	ALCOHOL_09142023_rc.gcm		0
	P2023-2783-1	0:Unknown	ALCOHOL_09142023_rc.gcm		C
	P2023-2783-1-B	0:Unknown	ALCOHOL_09142023_rc.gcm		(
	P2023-2785-1	0:Unknown	ALCOHOL_09142023_rc.gcm		(
	P2023-2785-1-B	0:Unknown	ALCOHOL_09142023_rc.gcm		0
49	P2023-2793-1	0:Unknown	ALCOHOL_09142023_rc.gcm		(
	P2023-2793-1-B	0:Unknown	ALCOHOL_09142023_rc.gcm		(
	P2023-2800-1	0:Unknown	ALCOHOL_09142023_rc.gcm		Ċ
52	P2023-2800-1-B	0:Unknown	ALCOHOL_09142023_rc.gcm		0
53	QC1-2	0:Unknown	ALCOHOL_09142023_rc.gcm		(
54	QC1-2-B	0:Unknown	ALCOHOL_09142023_rc.gcm		(
55	P2023-2820-1	0:Unknown	ALCOHOL_09142023_rc.gcm		0
56	P2023-2820-1-B	0:Unknown	ALCOHOL_09142023_rc.gcm		(
57	P2023-2821-1	0:Unknown	ALCOHOL_09142023_rc.gcm		C
58	P2023-2821-1-B	0:Unknown	ALCOHOL_09142023_rc.gcm		(

Default Project - BATCH\_09142023\_RC.gcb

## 9/14/2023 11:29:59 AM Page 2 / 2

Vial#	Sample Name	Sample Type	Method File	Data File	Level#
59	P2023-2823-1	0:Unknown	ALCOHOL_09142023_rc.gcm		0
60	P2023-2823-1-B	0:Unknown	ALCOHOL_09142023_rc.gcm		(
61	P2023-2825-1	0:Unknown	ALCOHOL_09142023_rc.gcm		. (
62	P2023-2825-1-B	0:Unknown	ALCOHOL_09142023_rc.gcm		(
63	P2023-2826-1	0:Unknown	ALCOHOL_09142023_rc.gcm		(
64	P2023-2826-1-B	0:Unknown	ALCOHOL_09142023_rc.gcm		(
65	P2023-2827-1	0:Unknown	ALCOHOL_09142023_rc.gcm		(
66	P2023-2827-1-B	0:Unknown	ALCOHOL_09142023_rc.gcm		(
67	P2023-2841-1	0:Unknown	ALCOHOL_09142023_rc.gcm		(
68	P2023-2841-1-B	0:Unknown	ALCOHOL_09142023_rc.gcm		(
69	P2023-2842-1	0:Unknown	ALCOHOL_09142023_rc.gcm		(
70	P2023-2842-1-B	0:Unknown	ALCOHOL_09142023_rc.gcm		(
71	QC2-2	0:Unknown	ALCOHOL_09142023 rc.gcm		(
72	QC2-2-B	0:Unknown	ALCOHOL_09142023_rc.gcm		(
73	INT STD BLK 3	0:Unknown	ALCOHOL 09142023 rc.gcm		(

<ul> <li>"the track of</li> </ul>	$g_{0}=\tau+1\leq 1$
n Loca o	21 N B 4 - 1
1. 1. 1. March	
2	1 · · · ·
$= 1 = \dots \times \ldots \times 13$	1.1

$\varepsilon^2$	11. 11.11	
£.	$i \in [i,i], w \in \mathbb{N}$	
	6.5	

Da